


G73P-R

endured pulse power flat chip resistors (anti-surge, anti-sulfuration)

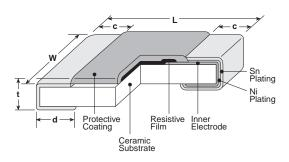


features



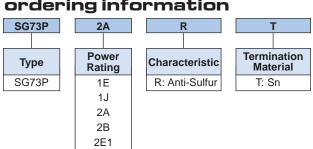
- Excellent anti-sulfuration characteristic due to using high sulfuration-proof inner top electrode material
- Superior to RK73 series chip resistors in pulse withstanding voltage and high power
- SG73P (for pulse) are able to select resistance tolerance is available from ±0.5%
- Suitable for both reflow and flow solderings
- Products with lead-free terminations meet EU RoHS requirements. EU RoHS regulation is not intended for Pb-glass contained in electrode, resistor element and glass.
- AEC-Q200 Tested

dimensions and construction



Туре	Dimensions inches (mm)							
(Inch Size Code)	L	W	С	d	t			
SG73P 1E (0402)	.039 +.004 002 (1.0 +0.1)	.020±.002 (0.5±0.05)	.006±.004 (0.15±0.1)	.010 ^{+.002} ₀₀₄ (0.25 ^{+0.05} _{-0.1})	.014±.002 (0.35±0.05)			
SG73P 1J (0603)	.063±.008 (1.6±0.2)	.031±.004 (0.8±0.1)	.012±.004 (0.3±0.1)	.012±.004 (0.3±0.1)	.018±.004 (0.45±0.1)			
SG73P 2A (0805)	.079±.008 (2.0±0.2)	.049±.004 (1.25±0.1)	.012 +.008 004 (0.3 +0.2)	.012 +.008 004 (0.3 +0.2)	.020±.004 (0.5±0.1)			
SG73P 2B (1206)	.126±.008	.063±.008 (1.6±0.2)	.016 +.008	.016 +.008	.024±.004 (0.6±0.1)			
SG73P 2E SG73P 2E1 (1210)	(3.2±0.2)	.102±.008 (2.6±0.2)	(0.4 +0.2)	$(0.4^{+0.2}_{-0.1})$				

ordering information



TD					
	Pack	aging			
TP:	0402, 0603, 0 punch paper	805: 7"	2mm pitch		
TD:	0603, 0805, 1	206, 12	10:		

7" 4mm pitch punched paper TE: 0805, 1206, 1210: 7" 4mm embossed plastic

For further information on packaging, please refer to Appendix A

.00					
Nominal Resistance					
±0.5%, ±1%: 3 significant figures + 1 multiplier					
±2%, ±5%: 2 significant figures + 1 multiplier "R"					

indicates decimal

on value $<10\Omega$

Resistance **Tolerance** D: ±0.5% F: ±1% G: ±2% J: ±5%





endured pulse power flat chip resistors (anti-surge, anti-sulfuration)

applications and ratings

Part	Power	Rated	Rated Terminal	T.C.R.	Resistance Range				Maximum Maximum			
Designation	Pating Ambien	Ambient Temp.	Part Temp.	(ppm/°C) Max.	D: ±0.5% E-24, E-96	F: ±1% E-24, E-96	G: ±2% E-24	J: ±5% E-24	Working Voltage	Overload Voltage	Temp. Range	
SG73P 1E	0.125W	70°C	125°C	±200				75V	100V			
(0402) NEW>	0.33W	_	105°C						700	1001		
SG73P 1J	0.2W	70°C	135°C	- ±100*1					150V	200V		
(0603) NEW>	0.5W	_	105°C		1100							
SG73P_2A	0.25W	70°C	125°C	±200					400V	600V (800V)*2		
(0805) NEW>	5) NEW> 0.75W — 105°C	100Ω - 1ΜΩ 10Ω - 1ΜΩ 10Ω - 10Μ!	10Ω - 10ΜΩ	1Ω - 10ΜΩ	!		-55°C to					
SG73P 2B	0.33W	70°C	125°C	- ±200	±200 ±200				200V	400V	+155°C	
(1206) NEW>	1.0W	_	105°C									
SG73P 2E	0.5W	70°C	125°C	+200								
(1210) NEW>	1.5W	_	105°C									
SG73P 2E1 (1210) NEW>	1.5W	_	105°C	±200								

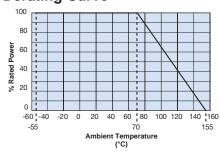
 $^{^{*1}}$ Cold T.C.R. (-55°C \sim +25°C) is \pm 150x10 6 /K. *2 Applies when power rating is 0.4W or lower.

Rated voltage = $\sqrt{\text{Power rating x resistance value}}$ or max. working voltage, whichever is lower.

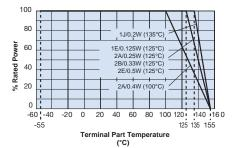
If any questions should arise whether to use the "Rated Ambient Temperature" or the "Rated Terminal Part Temperature," please give priority to the "Rated Terminal Part Temperature." Prior to use and for more details refer to "Introduction of the derating curves on the terminal part temperature" in the beginning of the catalog. Also, contact KOA prior to usage and for the max. working voltage and max. overload voltage.

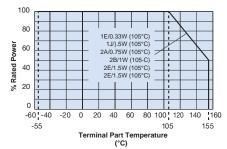
environmental applications

Derating Curve



For resistors operated at an ambient temperature of 70°C or above, a power rating shall be derated in accordance with the derating curve.





For resistors operated at a terminal part temperature of described for each size or above, a power rating shall be derated in accordance with the derating curve.

Please refer to "Introduction of the derating curve based on the terminal part temperature" in the beginning of our catalog before use.

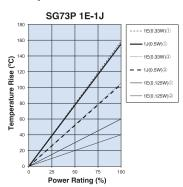
If you want to use the rated power of *2 please use the derating curve based on the terminal part temperature above.

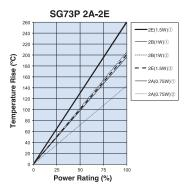
Specifications given herein may be changed at any time without prior notice. Please confirm technical specifications before you order and/or use.

11/14/24

endured pulse power flat chip resistors (anti-surge, anti-sulfuration)

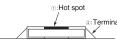
Temperature Rise



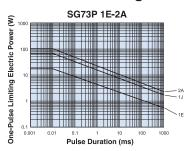


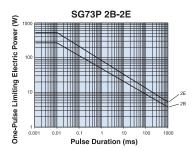
Regarding the temperature rise, the value of the temperature varies per conditions and board for use since the temperature is measured under our measuring conditions.

Measurement condition Room temperature: 25°C PCB: FR-4 t = 1.6mm Cu foil thickness: $35\mu m$



One-Pulse Limiting Electric Power





The maximum applicable voltage is equal to the max. overload voltage. Please ask us about the resistance characteristic of continuous applied pulse. The pulse endurance values are not assured values, so be sure to check the products on actual equipment when you use them.

Performance Characteristics

	Requirement Δ R ±(%+0.1Ω)						
Parameter	Limit	Typical	Test Method				
Resistance	Within specified tolerance		25°C				
T.C.R.	Within specified T.C.R.	_	+25°C/-55°C and +25°C/+125°C				
Overload (Short time)	±2%	±0.5%	Overload for 5 seconds Type 1E 1J 2A 2B 2E 2E1 Overload 1.25W 2.063W 2W(1.6W**) 3W 4W 4W				
Resistance to Solder Heat	±1%	±0.75%	260°C ± 5°C, 10 seconds ± 1 second				
Rapid Change of Temperature	±0.5%	±0.3%	-55°C (30 minutes) / +125°C (30 minutes), 100 cycles				
Moisture Resistance	±3%	±0.75%	40°C ± 2°C, 90%~95%RH, 1000 hours; 1.5 hr ON, 0.5 hr OFF cycle				
Endurance at 70°C	±3%	±0.75%	70°C ± 2°C or rated terminal part temperature ± 2°C 1000h 1.5 hr ON, 0.5 hr OFF cycle				
High Temperature Exposure	±1%	±0.3%	+155°C, 1000 hours				
Sulfuration Test	±5%	±0.2%	Soaked in industrial oil with 3.5% sulfur concentration 105°C ± 3°C, 500 hours				

Please refer to conventional products for characteristic data such as temperature rise.

Additional environmental applications can also be found at www.koaspeer.com

KOA Speer Electronics, Inc. • 199 Bolivar Drive • Bradford, PA 16701 • USA • 814-362-5536 • Fax: 814-362-8883 • www.koaspeer.com